# Choice | Value | Service

esl ceramics



Ceramic | Porcelain | Mosaic

#### Contents

Contents alpha		Ice	80	Roman Statuario	55
Aitos	74	Ice Aster	25	Rustic	25
Alsacia	28	Iceberg	29	Sagano	68
Always	50	Innova	18	Salerno	79
Arctic Super		Judith	15	Savannah	72
White	21	Kenya	82	Savannah Metro	7
Arizona	84	Lightburst Quartz	2 63	Seashell	79
<b>Athens Travertine</b>	84	Lisbon	8	Sequoi	71
Barletta	80	Liso	7	Snow	55
Base	31	Luna	83	Spark	19
Belgium Stone	75	Luxor	47	Sparkle	38
Bianco Stone	55	Magma	48	Spazio	69
Bulevar	11	Manzani	81	Spectra	21
Cadence	84	Marino	20	Statuario	20
Calcutta Bronze	30	Marrakesh	60	Statuario Classic	30
Canada	16	Matera	81	Strato	85
Capella	79	Matiere	54	Sublime	15
Cement Grey	57	Metallica	36	Sunset	39
Cementi	32	Metro	5	Taurus - Salt &	
Cemento	46	Milazzo	84	Pepper	65
Cerato	20	Mineralia	41	Terazzo	41
Classic		Montpellier	82	Titan	42
Estaurario	30	Monza	17	Titanium	13
Clay	74	Motion	21	Trassimeno	23
Coliseo	22	Mustang	53	Tristone	20
Concreto	56	Neostone	57	Varazze	78
Concreto	74	Orbit	85	Velvet	24
Cottage	10	Palatino	80	Venetian	83
Couvet	64	Palmira	26	Victorian	61
Crest	33	Partenon	14	Vintage	85
Delta	40	Pastel	12	Whites	6
Devon Liso	9	Pedestals	76	Winsaro	30
Durban	58	Petra	57	Woodland	73
English Stone	45	Piacenza	4	Xplora	70
Essence	35	Plazza	56	Zamorra	81
Everest	44	Pompeya	64	Zebra	80
Evoque	51	Poseidon	52	Cleaning and	
Faubourg	67	Positano	82	Maintenance of	
Galaxy	78	Prime Blanco	30	Unglazed Porcela	ain
Gallery	59	Provenza	62	Tiles	86
Gleam	84	Quarzite	75	Technical	
Gold Leaf	78	Rain	37	Information	87
Granada	41	Rapallo	83		
Grunge	34	Renova	49		
Hardy	75	Resolute Grey	75		

# Small Tiles & Ceramics

PiacenzaAMetro8Whites6Savannah Metro1Liso1Lisbon8Devon Liso9Cottage10Bulevar1Pastel12Titanium13Partenon14Sublime15Judith16Monza17Innova18Spark19Statuario20Tristone20Cerato20Marino20Spectra21Arctic Super White21Motion22Trassimeno23Velvet24Rustic25Ice Aster25Palmira26
--



# Piacenza Silver 75x150mm

Material: Glass with Mirror Edge Use: Wall Only Size: 75x150mm & 50x100mm mosaic l

#### Mosaics available in all colours.



Silver mosaic

Pearl

Our Metro ranges have truly have stood the test of time. However, there hasn't been change to the standard Metro tile format until now with the launch of our Piacenza glass Metro tiles, a stunning collection of bevelled edge glass tiles that will add a real wow factor to your project. High in perceived value and completely original, use the Piacenza range to make a real design statement!



#### **Dark Grey**



#### Black



Silver

Mocha



Material: Ceramic | Use: Wall Only | Size: 75x150mm, 100x200mm & 100x300mm (White)

Our very comprehensive range of Metro tiles are of the very highest quality.

This immensely popular bevelled edge collection of tiles originally got their name 'Metro' from their use in the Paris Metro in the early 1900's. They have remained a classic statement, whether used in simple monochromes or one of our other more vibrant colours.

There are 21 fantastic gloss colours to choose from within our extensive portfolio.

Mini Metro 75x150mm and Metro 100x300mm are only available in White.







Material: Ceramic | Use: Wall Only

Sometimes only crisp, pure white will do.


Our 'Whites' wall tile collection has everything from luxurious rectified 300x600mm in both matt and gloss to the classic 150x150mm gloss white tile. White tiles offer versatility, value for money & are the perfect solution for budget conscious projects.

Gloss:


- 200x250mm bumpy
- 250x330mm bumpy
- 250x400mm bumpy
- 150x150mm flat
- 250x400mm flat
- 300x600mm flat non-rectified
- 300x600mm flat rectified

#### Matt:

- 250x400mm flat
- 300x600mm flat non-rectified
- 300x600mm flat rectified



#### Bumpy Gloss 200x250mm



#### Savannah Metro

Material: Ceramic | Use: Wall Only | Size: 100x200mm



Manufactured using the latest Dynamic HD Imaging<sup>™</sup> inkjet technology methods makes our bevelled edge Savannah range an excellent choice for a quality reproduction of marble and stone. Liso features flat gloss wall tiles; simplicity at its best.



7

# Lisbon

Material: Glazed Porcelain | Use: Wall & Floor | Size: 65x250mm

The variation in colour and texture of our Lisbon porcelain collection gives these brick tiles a unique and authentic character, giving a house that cosy feel of a place which seems to have always been there. These Brick slips can be used for internal or external applications and are ideal for creating an authentic brick finish on any outside wall, interior fireplace or as a distinctive feature wall to give an impressive rustic effect.








Beige

#### Devon Liso





Devon is a stunning collection of flat brick-shaped ceramic wall tiles in 6 very trendy colours. Similar to the classic Metro range of tiles but without the bevelled edge, this is the perfect alternative, if you are looking for smooth uniform lines.

This highly versatile range is suitable for kitchens and bathrooms and can be laid in a variety of designs from brickbond through to herringbone.



This popular collection offers the choice of pretty pastels for a soft warm look, contrasting matt or gloss black and white for a sophisticated feel, all on a subtle ripple effect tile. A popular choice for residential kitchen and bathroom walls but also becoming more and more popular for commercial applications such as restaurants and bars. Brick shape tiles are timeless and always on trend.



Bulevar Material: Ceramic | Use: Wall Only | Size: 100x300mm

Bulevar is an impressive high definition (HD) gloss range of linear tiles with a ripple effect biscuit that looks great in retro or country-style bathrooms and kitchens, especially when combined with the vintage reclaimed style encaustic décors.

7 plain colour choices and optional décors - warm or cold, each comprising of mixed packs.



Anthracite




Pastel is one of our most popular ranges; a smooth satin finish glaze which looks great when contrasted with gloss black & white, giving a smart 'city' look.





Our Titanium range is designed and manufactured for ESL Ceramics by a leading European tile manufacturer. Finished in a stunning lustre glaze, light sparkles and reflects from the tile surface adding an air of opulence to any room. Sizes 100x305mm in 5 plain colours.





Partenon Use: Wall & Floor Size: 250x400mm (Wall) & 450x450mm (Floor)

This is one of our most popular and enduring ranges. Manufactured using the very latest inkjet print technology (HD) giving the tile a very authentic stone appearance. Create a classic dark and light scheme with a coordinating floor tile.



Marfil Wall Gloss 250x400mm



Gris Wall Gloss 250x400mm

www.eslceramics.co.uk





Material: Ceramic | Use: Wall Only | Size: 250x400mm

Our Judith series brings a fresh new look into your home with the introduction of these stunning waterfall décor tiles.

Our Sublime tile has a glossy finish which gives this tile an elegant look. Subtle grey veins on a white background reminiscent of the finest Carrara marble.



**Judith Blanco** 




Judith Crema



Judith Marengo



Judith Crema Decor



Judith Gris Decor




Sublime

Use: Wall Only Size: 250x400mm Material: Ceramic



Our coordinating wall & floor tile range 'Canada' enhanced with a captivating mesh mosaic to add a point of interest within the design.



316x450mm

Silver Wall 316x450mm

16

www.eslceramics.co.uk



Our Monza rectified ceramic wall tile series is on trend and will breathe new life into any space.

They will give a contemporary flavour to your room with their simplistic design, subtle colours and elegant coordinating 3D décor which is ideal for creating a stunning feature wall.



Decor


Grey

Bianco



Innova's "split face" slate effect décors complement the soft pastel hues of the accompanying rectified plain wall tiles and make a striking feature wall.





Material: Rectified Ceramic | Use: Wall Only | Size: 300x600mm



Hot out of the kiln with our new 3D Spark series. Manufactured using the very latest Dynamic HD Imaging<sup>™</sup> inkjet technology this new style of tile is perfect for both rustic and modern settings in line with the very latest fashion.

These rectified tiles have a sparkle created by the innovative sugar glaze finish giving a

luxurious look and feel which will add an air of opulence to any space.

Spark Negro

#### 300x600mm Ceramics

Material: Rectified Ceramic | Use: Wall Only | Size: 300x600mm

Statuario is one of the classic marbles and this is an excellent reproduction on a rectified tile. Statuario's soft grey shades have been used for centuries to create an ageless elegance.

1.3



# 300x600mm Ceramics

all the sold have

Material: Rectified Ceramic | Use: Wall Only | Size: 300x600mm

New to our portfolio these structured feature ceramic tiles add depth to a small space as a feature or a wow factor to a large space. As a true 600x300mm they engage perfectly with many ranges.



Spectra Ash





**Arctic Super White** 

Motion



Coliseo is a beautiful travertine effect ceramic tile range which features subtle natural stone veining as well as a sparkle effect in the glaze which replicates natural nimeral deposits. The plain wall tiles can also be enhanced by the choice of 2 contemporty textured decors to add real interest especially when used as a feature wall.



Silver Floor 450x450mm



Silver Wall 300x600mm

Ivory Floor 450x450mm





Board Decor Wall 300x600mm




Breeze Decor Wall 300x600mm

22 www.eslceramics.co.uk



Material: Ceramic Wall & Porcelain Floor | Use: Wall & Floor | Size: 300x600mm (Wall) & 500x500mm (Floor)

Our exclusive Trassimeno series features a matt finish to help add style to your decor. This contemporary rectangular ceramic tile with handsome grey tones and coordinating décor tiles has a cool and modern look undulated smooth surface within a trendy concrete style with uniform porcelain floor tiles to complete the collection.



Clover Decor Wall 300x600mm

Dark Grey Floor

Dark Grey Wall



Velvet is a magnificent rectified porcelain tile with a linear marble effect which is available in 290x840mm in a high gloss finish and in 590x590mm in a matt finish. Thanks to HD Inkjet technology the quality of this range is truly stunning.



Velvet Blanco Matt 590x590mm

Velvet Blanco Polished 290x840mm



Velvet Natural Matt 590x590mm



Velvet Natural Polished 290x840mm



Velvet Gris Matt 590x590mm



Velvet Gris Polished 290x840mm

Velvet Gris Gloss 290x840mm

www.eslceramics.co.uk

24





Black Matt



**Ivory Matt** 

Use: Wall & Floor Size: 330x330mm Material: Ceramic


A budget priced ceramic floor tile with a subtle slate finish suitable for any residential areas, especially for cost conscious refurbishment projects.

A classic timeless black and white floor tile in a satin finish, ideal for a traditional feel to any room.





Material: Glazed Ceramic | Use: Wall Only | Size: 300x600mm & 450x450mm



Palmira Plain 300x600mm



Palmira Wave 300x600mm

Palmira is the tile collection of marble effect surfaces that expresses all the beauty and appeal of the natural stone: timeless, beautiful and elegant. A flat ceramic tile and a textured feature décor, the carrara marble is ideal for a bathroom, mimicking the gentle movements of waves along your walls. A versatile and affordable option for all living areas this gloss finish tile that provides brightness to any room, creating a sense of space and light.



Palmira Floor 450x450mm

### Porcelain

Alsacia	28
Iceberg	29
Classic Estaurario	30
Prime Blanco	30
Winsaro	30
Statuario Classic	30
Calcutta Bronze	30
Base	31
Cementi	32
Crest	33
Grunge	34
Essence	35
Metallica	36
Rain	37
Sparkle	38
Sunset	39
Delta	40
Terazzo	41
Granada	41
Mineralia	41
Titan	42
Everest	44
English Stone	45
Cemento	46
Luxor	47
Magma	48
Renova	49
Always	50
Evoque	51
Poseidon	52
Mustang	53
Matiere	54
Roman Statuario	55
Bianco Stone	55
Snow	55
Plazza	56

Concreto	56
Cement Grey	57
Petra	57
Neostone	57
Durban	58
Gallery	59
Marrakesh	60
Victorian	61
Provenza	62
Lightburst Quartz	63
Pompeya	64
Couvet	64
Taurus -	
Salt & Pepper	65
	and the second



Material: Glazed Porcelain | Use: Wall & Floor | Size: 300x600mm, 600x600mm & 600x1200mm

Our Alsacia porcelain tiles are manufactured in high definition to produce a meticulous imitation of one of the purest forms of crystallized limestone, Carrara marble. The detailed veining and neutral white and grey tones flow effortlessly into one another to bring a luxurious feel to any room.

Create classical spaces using either the 300x600mm, 600x600mm or 600x1200mm Alsacia porcelain tile that can be used on the floor or wall in any bathroom, kitchen or living area.



Alsacia 48x48mm Mosaic



Alsacia 600x600mm





Alsacia 300x600mm & 600x1200mm

#### lceberg

Material: Rectified Glazed Porcelain | Use: Wall & Floor | Size: 290x840mm & 745x745mm

Iceberg is a gorgeous HD Inkjet reproduction of a Carrara marble in 2 modern sizes and is in keeping with the current trend for large size white marble effect porcelain tiles. The 745x745mm floor tile is available in both matt and gloss while the 290x840mm is gloss only. The definition in the Iceberg range is so good you probably can't tell it from the real thing; a great tile for adding an air of opulence to any room.












Gloss 745x745mm

Matt 745x745mm

Gloss 290x840mm

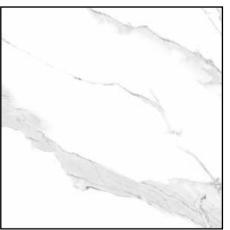
## 600x600mm Porcelain

Material: Glazed Rectified Porcelain | Use: Wall & Floor | Size: 600x600mm



Classic Estaurario Gloss Glazed Rectified Porcelain 600x600mm

Prime Blanco Carrara Gloss Glazed Rectified Porcelain 600x600mm



Winsaro Glazed Rectified Porcelain 300x600mm & 600x600mm



Statuario Classic Glazed Rectified Porcelain 600x1200mm Calcutta Bronze Glazed Rectified Porcelain 600x1200mm



The Base rectified porcelain collection realistically achieves a beautiful and homely natural stone appearance whilst also being suitable for heavy traffic public areas as well as intermittent wet areas such as hotel bathroom floors. Refined mineral inclusions and a subtle textured finish complete the authentic stone impression of this range. R10 / PVT36+.









Cementi is a stylish full body rectified porcelain tile in a modern concrete effect given added depth and sparkle by its Lappato finish.



Blanco


Marengo



Crest is a smart, riven stone effect, frost resistant matt porcelain with an R11 slip rating which is equally at home on an external patio or in an interior setting. A great range for an open plan kitchen with glass doors to help bring the outdoors in. R11 / PVT36+.









Material: Glazed Porcelain | Use: Wall & Floor | Size: 300x600mm

With a name like Grunge you would possibly expect a tile that is pretty shabby in appearance however, this contemporary porcelain range is quite the opposite and very much on trend, adding an element of contrast to any room with a choice of 3 prevailing shades of grey.



Anthracite

Grey

Light Grey



Material: Glazed Porcelain | Use: Wall & Floor | Size: 300x600mm & 48x48mm Mosaic

Essence is a very realistic stone effect glazed porcelain produced using Dynamic HD Imaging™ inkjet technology.

Suitable for use on both wall and floor.

Available in 2 colours: Forest and Pearl 300mm x 600mm



Pearl

Forest

Pearl



Material: Glazed Porcelain | Use: Wall & Floor | Size: 300x600mm


Create an ultra trendy look in any interior or exterior location with the look of oxidized metal. Metallica portrays the patina of oxidizing metal with impeccable detail.

Suitable for use on internal walls and floors and external walls.





Achieve a sleek and cosmopolitan vibe with these high quality rectified lappato porcelain tiles. Rain has a semipolished embossed surface and these porcelain tiles will effortlessly enhance your residential or commercial project being suitable for heavy foot traffic areas.





Create a modern, vibrant finish with these high quality rectified lappato porcelain tiles. Sparkle has a luxurious semi-polished finish in a choice of 5 colours and will add an air of sophistication to any room.



Bianco

Dove

Graffito




Our Sunset collection offers a linear stone appearance using the latest cutting edge '3D' inkjet technology (HD) to produce these striking split face structured décor tiles, ideal for creating a stunning internal or external

feature wall to complete this very much on trend porcelain tile range.








Material: Rectified Porcelain

Size: 300x600mm & 600x600mm



When only pure white or black will do, Delta steps up to the mark. This excellent range is available in polished black and white finishes. White is also available in matt finish and in a larger size of 800x800mm.

**Delta Super Black** 

**Delta Super White** 



Material: Rectified Porcelain | Use: Wall & Floor | Size: 300x600mm & 600x600mm



Granada **Glazed Polished Porcelain** 600x600mm



Terazzo Matt **Glazed Porcelain** 600x600mm

Mineralia Dyna Soluble Salt Porcelain 600x600mm

**Mineralia Ivory** Soluble Salt Porcelain 600x600mm



Titan is an extremely versatile rectified porcelain tile range which looks fabulous in both domestic and commercial settings. Available in eight contemporary colours, two size options and three different surface finishes. Three Surface Options - Matt, Polished, Riven.

Two Size Options - 300x600mm & 600x600mm Matt R10 - Riven R11







Ash Grey





Med Grey





Beige

Avorio



Beige



Grigio



Ash Grey



Nero



Grigio



Nero



Our Titan range includes two additional mosaic options to compliment this high quality porcelain collection.



Use: Wall & Floor Size: 300x600mm & 600x600mm Material: Glazed Rectified Porcelain

Sophisticated blend of stone and cement visuals.

Everest is a result of tasteful combination of vein-cut marble and cement visuals and textures - a stunning interpretation of natural stone.

The marriage of stone and cement creates a unique look that will transform any space, from the trendy to the classic.

Available is 3 stunning contemporary colours, this rectified glazed porcelain is sure to satisfy any design and style requirement.









Avorio

Anthracite


#### English Stone

Material: Rectified Glazed Polished Porcelain | Use: Wall & Floor | Size: 300x600mm & 600x600mm

Our English Stone is a range of porcelain tiles that faithfully replicate the natural marble product from which they take their inspiration.

Produced using state of the art Dynamic HD Imaging<sup>™</sup> inkjet technology methods enabling the manufacture of authentic looking natural tiles, each with a unique character that offer timeless elegance with their striking veining that is otherwise found only in natural stone.

This tile is suitable for use in all domestic areas and will add an air of luxury to any room in your home.



www.eslceramics.co.uk 45



Use: Wall & Floor Material: Rectified Porcelain L Size: 600x600mm

Manufactured using the very latest Dynamic HD Imaging™ inkjet technology this stunning matt concrete design takes on the look of concrete in a porcelain tile reflecting current trends in interior design, our range captures modern tones of grey and warm beige, perfect for introducing an industrial chic style into your home or project. Our rectified Cemento range - a range of architectural style tiles with a washed-out 'cement' look which has become popular in recent times is perfect for a minimalist design and ultra modern living spaces.



Anthracite





Grey

Sand

lvory



Material: Rectified Polished Porcelain | Use: Wall & Floor | Size: 295x600mm, 600x600mm & 600x1200mm

Luxor is a contemporary, mirror glaze rectified porcelain tile range. Its excellent HD quality print perfectly mimics natural marble and its high gloss reflective surface will instantly transform any space into something more opulent. With a stunning reproduction of natural marble and choice of sizes, Luxor is the perfect choice for modern projects. PEI 4.



Grey



Silver

Bianco

# Magma

Material: Rectified Glazed Porcelain | Use: Wall & Floor | Size: 600x600mm & 600x1200mm

This large format Magma HD collection is a great example of the popular urban trend and impresses with natural colours and an authentic looking cement surface, which create very warm atmospheres.

Porcelain has the benefit of being impermeable to water, hard-wearing and easy to maintain.

The rectified tiles offer sharp edges making laying with very narrow joints of 1.5 to 2 mm width possible for that virtually seamless appearance.



Gris



Silver



Crema




Renova's rich hewn slate effect is available in a trendy 400x800mm size and suitable for use both indoors and out, also suitable for use in wet rooms and around pools. Its HD inkjet technology print means it is as close to the real thing as possible. Manufactured in Italy, you can be assured this is a top quality porcelain tile range. Matt finish, R10B slip rating. Manufactured using 90% recycled waste & 100% recycled water. Suitable for internal and external use.



Blanco

**Golden Grey** 




Grigio

Anthracite



Always is a stunning Italian stone effect porcelain range printed using HD Inkjet technology to look just like flagstone in a large 400x800mm size. Its R10C slip rating means that it can be used for intermittent wet areas including kitchens, bathrooms and changing rooms as well as standing water areas such as pool surrounds and pool ramps. Also now available in 2cm for external use.



Grey

Black



Material: Rectified Full Body Porcelain | Use: Wall & Floor - Internal & External | Size: 802x802mm

Evoque is a superb Italian manufactured matt tile, created using the very latest Dynamic HD Imaging<sup>™</sup> inkjet technology process, resulting in this very natural stone appearance.

In a size of 802x802mm, this collection looks equally at home in a rustic or modern setting.

Due to its high wear rating it can be used in residential and commercial areas, including high traffic public areas. Now available in 2cm modular for exterior uses in sizes 300x300mm, 300x600mm & 600x600mm.







Fumo

Greige

Perla


Sabbia



A stunning Italian made HD concrete effect full body rectified porcelain tile which will grace any living space. The Poseidon range meets the trend for large format floor tiles with its superb 802x802mm size. 4 colour options – Silver, Greige, Black and Smoke. Now available in 2cm modular for exterior uses in sizes 300x300mm, 300x600mm & 600x600mm.



Black



Smoke

Greige



Silver



Our Mustang Technical Porcelain range is the epitome of full-bodied unglazed porcelain stoneware. This series can be used on both floors and walls and is the ideal solution for high traffic commercial areas subjected to significant physical and chemical stress due to its very high wear rating.

Mustang Technical Porcelain is equally suited for residential architecture where a high quality, high perceived value finish is desired. This series is a prestigious collection, perfect for all locations where both sturdiness and aesthetical refinement are needed.

With a Pendulum Test Value (PTV) rating above 36, Mustang Technical Porcelain is suitable for both dry, wet or humid areas and is available in 3 different size options to meet the emerging trend for larger format tiles, all from our UK stock.

Thanks to its superior technical qualities, extremely easy laying and ease of maintenance, our Mustang Technical Porcelain series is the ideal choice.







Sand

White


Black

Grey

#### Matiere

Material: Rectified Porcelain | Use: Wall & Floor - Internal & External | Size: Modular Mix

The Opus pattern has been a mainstay for centuries. Matiere is available as a pattern or in individual sizes. The natural finish of the tile from surface to edge gives a real stone aesthetic whilst maintenance free and providing the classical look to any design. R10B.



# Large Format Porcelain

Material: Rectified Glazed Porcelain | Use: Wall & Floor | Size: 800x800mm



Roman Statuario Matt Finish



Bianco Stone Gloss Finish



Snow Gris Lapato Finish



Snow Silver Lapato Finish

#### Large Format Porcelain

Material: Glazed Rectified Porcelain | Use: Wall & Floor | Size: 800x800mm



Plazza Anthracite **Polished Finish** 



Plazza Grey **Polished Finish** 

**Concrete Gris** Matt Finish

Plazza Bianco **Polished Finish** 



Matt Finish

Matt Finish



Material: Matt Rectified Glazed Porcelain | Use: Wall & Floor | Size: 600x600mm & 600x1200mm



**Cement Grey** 



**Neostone Anthracite** 

Neostone Grey



Durban is our ultimate feature wall tile! Create a stunning feature wall in any living space with our Durban tile series, inspired by the soothing movement of water that flows down a waterfall. The narrow elongated strips slope downwards like steps that project a calming and refreshing aura & sense of nature that is highly desired by today's busy homeowner.



Gris





Material: Glazed Porcelain | Use: Wall & Floor - Internal & External | Size: 250x250mm

Decoration inspired by the hydraulic mosaic designs of the modernist period.

Patterned tiles are very fashionable used on both walls and floors either with coordinating plain tiles or by themselves. Combined with an R10B / PTV36 slip rating, the Gallery range offers an exciting design option for wet areas.


Create a feature wall in this way to achieve a striking effect with this unique matt porcelain collection.



Kaleidoscope



Fleur De Lis





Gris

Pizarra



Triangles

Chandelier


Star



#### Marrakesh

Material: Glazed Porcelain | Use: Wall & Floor - Internal & External | Size: 186x186mm

The Moroccan influenced Marrakesh collection will enchant your home with beautiful patterns and can be used on interior walls and floors. Marrakesh is a porcelain interpretation of traditional North African encaustic tiles in a choice of 4 contemporary grey shades and 3 decorative designs that can be used individually or mixed together to produce a random patchwork effect.






Grey

Light Grey

lvory



60





The Moroccan influenced collection of our Victorian range will enchant your home with colours and beautiful tile patterns, suitable for decoration on interior walls and floors. Victorian is a modern porcelain interpretation of traditional encaustic North African encaustic tiles. Available in a choice of 3 contemporary colours and 4 beautiful patterns that can be used individually or mixed together to produce a random patchwork design. 3 Plain Colours - Beige, Dark Blue and Light Blue. 4 Pattern Designs - Triangle, Snowflake, Kaleidoscope, and Fleur De Lis. If you prefer mono colours please refer to our Marrakesh series.





Available in the unique size of 440×440mm. Provenza features one monochrome background and three items composed of 16 pieces of 100×100mm. The patchwork Provenza Décor decorative element is available in more than 200 lovely combinations. Every box of Provenza Décor contains seven tiles featuring versatile patchwork designs. This unique tile collection takes its inspiration from Morrocan prints and motifs. The result is a beautiful surface suitable for wall and floor application. This porcelain tile is frost resisitant and suitable for both indoor and outdoor applcations.





### Lightburst Quartz

Material: Quartz | Use: Wall & Floor | Size: 300x300mm, 300x600mm & 600x600mm


Our Lightburst tiles will give a real wow factor in any room.

We only offer the very highest quality and these tiles are made of 92% well-chosen natural quartz mixed with granite, glass chips, resin, pigments and mirror chips.

It is the ultimate in contemporary styles and its sparkly appearance gives a very sophisticated look to any wall or floor.







Black

Grey

### Pompeya & Couvet

Material: Glazed Porcelain | Use: Wall & Floor - Internal & External | Size: 300x600mm

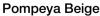
Pompeya is a range of structured slate effect glazed porcelain tiles produced using the very latest Dynamic HD Imaging<sup>™</sup> inkjet technology, which interlock for use on the wall both internally and externally. A great tile option for creating a striking feature wall.

Couvets strength is in its versatility. This range can be used in both classic and contemporary designs with its distinctive structure allowing stunning feature walls in both commercial and residential applications. Not suitable for underfloor heating.



#### Pompeya Dark

#### Pompeya Oxido





**Couvet Natural** 

Couvet Gris

**Couvet Blanco** 

## Taurus - Salt & Pepper

Material: Porcelain Use: Wall & Floor | Size: 298x298mm L

Taurus is a range of technical porcelain tiles designed for use in both residential and commercial spaces. Being a full body porcelain tile, it is ideal for high traffic areas such as shopping malls, retail stores and changing rooms. With a choice of 4 colours in both matt R9 and riven R11 finishes, Taurus is great for both dry and wet areas including shod and barefoot areas. When you add external areas too, it truly is a versatile range.



**Cream Riven** 

**Grey Riven** 




# Wood Effect & External

Faubourg 67 68 Sagano 69 Spazio Xplora 70 Sequoi 71 Savannah 72 Woodland 73 Concreto 74 74 Aitos Clay 74 **Belgium** Stone 75 75 Hardy 75 Quarzite Resolute Grey 75 Pedestals 76



Introducing Faubourg, an Italian made porcelain tile with the look and textured feel of real wood. This is a low maintenance, low cost alternative to traditional parquet flooring, yet it is much more durable. The Faubourg collection of tiles are suitable for use with wired underfloor heating and is the perfect floor covering for hallways, kitchens, offices, conservatories and bathrooms and is equally desirable as a feature wall tile and will add a touch of sophistication to in any living area. Whether you want a retro inspired decor or a more contemporary feel these parquet effect porcelain floor tiles offer the best of both. Now can you have a traditional style Parquet floor without the additional expense and upkeep that is inherent with real wood. Suitable for all underfloor heating.



Blanc

Taupe

Chene



Material: Glazed Wood Effect Porcelain Use: Wall & Floor - Internal & External Size: 200x1200mm

The rectified porcelain wood tile of the Sagano series, provides a wide range of chromatic possibilities for any indoor flooring application.

Sagano is a 200×1200mm non-rectified porcelain tile with a matt finish and natural wood-effect texture. Available in Brown, Grey, Haya and White.

Sagano's porcelain wood panels offer the design, warmth, comfort and serenity of large-format floor tiling that brings a sense of continuity to projects where uniformity is a priority.



Spazio Material: Polished Porcelain | Use: Wall & Floor | Size: 200x1200mm

The luxurious rectified polished Spazio wood effect porcelain tiles are manufactured using the very latest Dynamic HD Imaging<sup>TM</sup> inkjet technology to reproduce a very realistic wood finish with an authentic looking woodgrain texture. The pattern and colour perfectly encapsulates the timeless appeal of a genuine wood finish.

This range of wood effect tiles in three shades offers charm, authenticity and practicality.

Porcelain has the benefit of being impermeable to water, hard-wearing and easy to maintain compared to real wooden boards.

Suitable for internal floors and walls, these tiles are frost resistant and can also be used on external walls.









Alder



Material: Glazed Wood Effect Porcelain | Use: Wall & Floor | Size: 225x900mm

Xplora is an innovative replication of distressed cement in a striking plank format, HD Inkjet printed onto a subtly structured porcelain tile. It answers the call for a new take on cement finishes and allows a for a new angle in urban influenced design with its very popular and useable 225mm x 900mm format. Xplora has a contemporary feel and can be used on both main walls and floors or even to create a stunning focal feature.



Dark

#### Sequoia

Material: Glazed Wood Effect Porcelain | Use: Wall & Floor - Internal & External | Size: 150x900mm

A glazed porcelain authentic wood tile available in a textured finish. The subtle soft wood shades are beautifully realised reproductions of real wood and feature graining and knots which further enhance this high definition collection. The end result is a product warm in appearance, with variations in both shade and patterning. Also suitable for outdoors.



Walnut

Smoke



Material: Glazed Wood Effect Porcelain | Use: Wall & Floor - Internal & External | Size: 200x1200mm

The manufacturer has taken the popularity of wood-grain texture and topped it off with a larger format to create a porcelain tile that brings surfaces to life - Introducing the Savannah series.

The large format 200x1200mm size perfectly highlights the directional wood grain and exquisite and varied shading of the original trees.

Using Dynamic HD Imaging<sup>™</sup> inkjet technology, Savanna comes in four colours; Pearl, Sand, Silver and Honey, superbly re-creating the natural hues found in these cherished environments.

Architects, designers and end-users will love this porcelain tile as it can be used on interior floors and walls and exterior vertical surfaces; it's ideal for any installation, residential or commercial. Large-format porcelain tiles can help reduce the number and thickness of grout lines thus allowing for even more design versatility.

Porcelain makes it easy to clean and maintain, pressed precision makes it easy to install and the wood inspired look makes it easy on the eyes.



Honey

Silver

Sand

Perla



Material: Glazed Porcelain | Use: Wall & Floor - Internal & External | Size: 200x1200mm & 300x1200mm

The rural, inspiring allure of our Italian made 'Woodland' rectified porcelain brings a fresh twist of elegance to the essential elements of nature, turning any kind of interior into a warm environment pulsating with life.

Suitable for use in wet areas and also in association with underfloor heating.

Suitable for use both indoors and out.



Almond

Maple

Elm

Oak Cherry

Walnut

### 2cm External Porcelain

Material: Full Body Porcelain | Use: Floor Only - Internal & External | Size: 600x600mm

10mm & 20mm rectified porcelain ranges that mimic classical natural stone through the use of the latest HD ink-jet technology but with increased technical performance. Available in 4 modern monochrome shades, and are suitable for all external uses and, especially ideal, for patio areas.



**Clay White** 









Aitos Grey

**Concreto Grey** 

# 2cm External Porcelain

Material: Full Body Porcelain | Use: Floor Only - Internal & External | Size: 600x600mm

20mm rectified porcelain ranges that mimic classical natural stone through the use of the latest HD ink-jet technology but with increased technical performance. Available in 4 modern monochrome shades, and are suitable for all external uses and, especially ideal, for patio areas.



**Belgium Stone** 



Hardy





Quarzite

**Resolute Grey** 



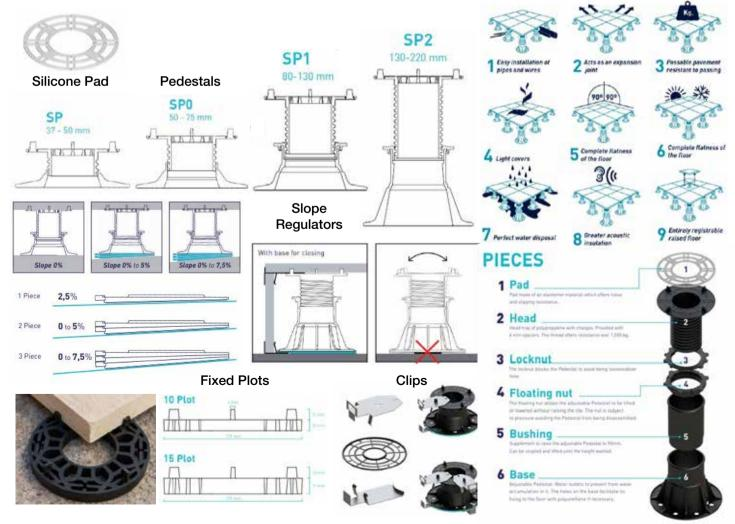
The solution for floating, technical and raised floors. Our pedestals are perfect for external use and are a solution for projects in which floating, technical, and raised floors are required.

Our pedestals can be used with different accessories for higher inclination and sound absorption. Immediate drainage between and under slabs. Resistant to weather, solvents and acids. Services, drainage, conduits - all hidden under porcelain tiles. Resistance over 1,500kg. Simple installation. The optional silicone pad offers sound insulation and slip resistance and is made of elastomer material.


Another optional accessory is the slope regulator. These wedge - shaped discs allow adjustment in inclination at the base of the pedestal easily and quickly. Several regulators can be coupled together to achieve a level finish where the substrate is uneven. With each regulator, we can obtain maximum unevenness of 1.5%. For each regulator, the pedestal is lifted by 3 mm.

Non-adjustable fixed pedestals are 10 and 15mm high. Can be fitted to each other to reach the height required and are compatible with pads and all adjustable pedestals.


Suitable for use with any 20mm thickness ranges.



Gold Leaf	78
Varazze	78
Galaxy	78
Seashell	79
Salerno	79
Capella	79
Ice	80
Barletta	80
Zebra	80
Palatino	80
Manzani	81
Matera	81
Zamorra	81
Kenya	82
Positano	82
Montpellier	82
Venetian	83
Luna	83
Rapallo	83
Milazzo	84
Gleam	84
Cadence	84
Arizona	84
Athens Travertine	84
Orbit	85
Vintage	85
Strato	85








Goldleaf Pewter 23x23mm




Goldleaf Pewter 48x48mm




Varazze



Goldleaf Grey Mix 48x48mm



Galaxy Black 23x23mm



Galaxy Black 48x48mm








Seashell White

Salerno Grey





Seashell Beige




Salerno Beige



Capella Pewter











Ice Brick

Palatino Bars

Barletta Platinum Strips



Ice 15x15mm



Zebra 10x40mm



Barletta Platinum Modular





22



Manzani Graphite

Manzani Natural






Zamorra Bars



Zamorra Brick



Zamorra 23x23mm







Kenya Brick

**Montpellier Sticks** 

Positano Beige 48x48mm




Kenya 25x25mm




Montpellier 25x25mm



Positano Beige 25x25mm



Luna








Venetian

Luna


**Orbit Bronze** 



**Rapallo Silver** 




**Rapallo Platinum** 



**Rapallo Titanium** 






Milazzo Grey 3D





Cadence

Gleam



Milazzo Natural 3D



Arizona




**Athens Travertine** 






**Orbit Silver** 





Vintage Multi

Vintage Silver



Strato White

Strato Black

Strato Rose Gold

## Cleaning and Maintenance of Unglazed Porcelain Tiles

#### Removing Protective Wax Coatings

Many porcelain tiles arrive with a protective coat of transit wax to prevent scratching during transportation. It is best to clean this off once the tiles have been laid but before grouting. This is because some unglazed porcelain tiles can be susceptible to staining by coloured grouts and wax will not protect the tile from this.

When using cleaning products on your tiles, be sure to carry out a patch test first, and follow the manufacturer's guidance on the packaging.

To remove the wax you will need a mild abrasive cleaning product such as Microscrub, which will clean but not harm the surface of the tiles. Apply this to the wet tiles and rub with a scrub pad or a rotary machine. Avoid rubbing too hard or using anything that could damage the porcelain, especially on polished tiles which could become dull if scratched. Once you have managed to get rid of the wax, remove all the residue from the tiles, including any that is caught in the gaps between them. Then rinse with clean water. Finally, dry the floor, either using a wet-vac or a towel.



Some of our porcelain ranges need to be sealed. This should be carried out before grouting to prevent the grout staining the tiles. Follow the instructions given by the manufacturer and allow the sealant to dry before grouting. Once grouted and cleaned, it is a good idea to reseal the tiles. This will also seal the grout. The majority of our polished porcelain ranges arrive presealed from the factory, but they will need resealing at regular intervals. You can do a simple test by placing a small amount of water on to the tiles and waiting to see if it is absorbed by the tile or not. If it is, you need to reseal the floor.



If you spill anything, remove it promptly. Many household chemicals, tea, coffee and wine are all acidic and can etch the porcelain tiles if left unattended.

Clean floor tiles regularly, sweeping or vacuuming first, then mopping with a mild household cleaner or one specifically manufactured for use with unglazed porcelain tiles. Be sure to rinse with clean water at regular intervals. Once you have finished the process, dry the tiles off to avoid water spots.

Textured tiles, by their very nature, will require more effort when cleaning, as you will need to make sure to remove all foreign residue that might get caught in the texture.



Tiles are produced in batches in the same way as wallpaper, and a degree of shading is inherent in the manufacturing. Please examine the tiles and make sure that there is an acceptable blend of shades BEFORE starting to tile. We will not accept any claims or returns for shading purposes once the tiles have been fixed to the wall or floor. We cannot guarantee that subsequent batches will be exactly the same shade, so please ensure that you purchase enough tiles for the job.

# Technical Information

#### What is Porcelain?

Porcelain is actually a type of ceramic, the main characteristics of which are low porosity (absorption rates of less than 0.5%) and colour that penetrates the entire body of the tile, rendering it very durable. Porcelain can be either glazed or unglazed depending on the desired look and intended use.



Grade 1 - Light domestic use - barefoot or soft footwear, i.e. bathrooms and bedrooms.

Grade 2 - Moderate domestic traffic - tiles suited to use in the home except in areas where there is direct access to outside such as hallways and kitchens.

Grade 3 - All domestic use - Suitable for all areas of the home including kitchens and hallways.

Grade 4 - Tiles suitable for domestic and public use where moderate to heavy traffic occurs, i.e. Hotel lobbies, restaurants and supermarkets.

Grade 5 - Tiles suitable for all types of use weather, domestic or in public areas of heavy traffic.



The latest tiles are produced using inkjet technology which can print exact reproductions of natural stone or wood in very high definition even on tiles with uneven surfaces, making them difficult to tell apart from the real thing

#### Unglazed Porcelain

These tiles are extremely durable and frost proof. The initial tile is matt in finish. The same tile can then be either semi or fully polished. Polishing unglazed porcelain results in a high gloss finish. Unfortunately, polished porcelains are more susceptible to staining because dirt gets trapped in the opened surface pores. Sealants or other pre-surface treatments can prevent this problem as a routine re-application of the protective treatment is maintained.

#### Glazed Porcelain

These tiles have a glaze applied over the porcelain body and it is therefore the glaze's hardness that determines where the tile can be used, in the same way as normal ceramic tiles. Some glazed porcelain can be used outside as the body is frost resistant.

#### Slip Resistance

There are various ways of measuring slip resistance. Two of the most commonly seen in this country are the pendulum test and the ramp test. We have used ramp test ratings throughout the brochure where available.

The dry ramp test measures slip resistance for areas of wet shoe traffic. The R value is greater in areas of higher resistance to slipping.

The wet ramp test measures slip resistance for areas where people will be walking with wet bare feet. It is measured in values of A to C. A is suitable for mainly water splash areas for example bathrooms, B is for pool surroundings, shower areas etc and C is for walk through pools, ramps into pools etc.

Sales Director Nick Laudrum South Coast 07880 740441

National Key Accounts Manager Colin James 07880 740438

Scotland & North Martin Davies 07880 383422

London & Home Counties Steve Jeffrey 07557 233235

South East Peter Harrington 07876 147340

South West & Wales Liam O' Connor 07795 011200

National Contracts Manager Paul Berks 07557 112496

Area Contracts Manager Stuart Gillson 07981 802388

Ireland Juan Alonso (Kronos) +35 3872 510020

Head Office: Unit 2c Twickenham Trading Estate, Rugby Road, Twickenham, TW1 1DG

Telephone: 020 8744 1122

amics

Fax: 020 8733 0099

Email: sales@eslceramics.co.uk

Website: www.eslceramics.co.uk

Follow Us on Social Media